



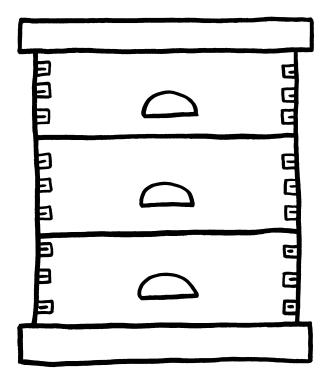
To make your Bee Fortune Teller: Cut this end off, on the line, so that you have a square. Fold the square diagonally, corner to corner. Then fold the two opposite corners of the triangle together, forming a smaller triangle. Unfold the paper. With the blank side of the paper facing up, fold each corner to the middle, where the creases intersect. Turn this smaller square over, and again fold each corner to the middle. Fold the square in half. Unfold and fold in half the other way. Unfold and pull the four corners together to make diamond shapes. Pick up each of the four square flaps, and put your fingers inside. You will be able to move the four parts around.

Bee Houses

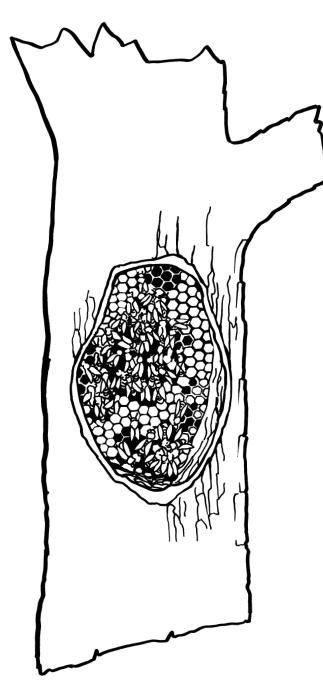
Color the 3 types of beehives below.



Traditionally, beekeepers used skeps, old-fashioned hives that were made of straw.



A modern beekeeper's hive is made of wood and is divided into layers.




In the wild, bees build their hives in hollow trees.




What Bees See

Bees are attracted most to flowers that are blue, purple, and yellow. Color the flowers below using the bee's favorite colors.




Busy as a Bee

Color the three types of honeybees.



The Queen's Job

- Lays eggs, up to 1,500 in one day
- Keeps the worker bees calm



The Drone's Job

- Mates with the queen
- Keeps the worker bees happy

The Worker's Job

- Builds the hive
- Cleans and guards the hive
- Takes care of the queen
- Feeds all of the bees
- Cares for the young bees
- Collects pollen and nectar from flowers
- Makes honey for food

